



GAMA 2024 Financial Report

As of 12/14/2024

By

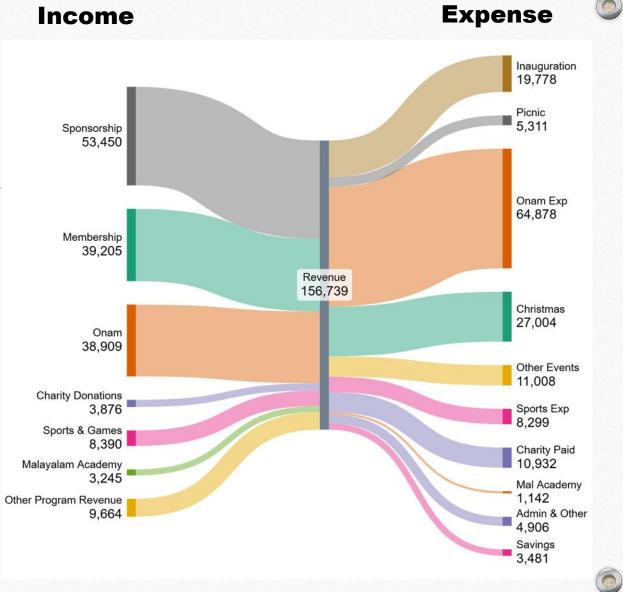
Treasurer

Kurian Puthenpurackal





GAMA's Financials briefly







2024 Profit and Loss statement (Unaudited)

Previous Year Expense

Inauguration Program Exenses

Onam Program Expenses

Total Program Expenses

Program Expenses
Christmas & New Year

Picnic Expenses

NET OPERATING INCOME

Total Expenses



A**	TOTAL
▼ Income	
202212 INAUG-General-Sales	559.76
46430 Advertisement Revenue	53,450.12
▶ 47230 Membership	39,205.00
+ 47232 Malayalam Academy Fees - Income	3,245.00
Charity Fund	3,876.19
→ Game and Competition Revenue	
Badminton	850.00
Basket Ball Income	1,280.00
Card Games Income	1,250.00
Cricket Tournament	1,920.00
Gama Soccer League	1,250.00
Pickle Ball Revenue	640.00
Volley Ball	1,200.00
Total Game and Competition Revenue	8,390.00
Onam Income	38,909.00
▼ Program Revenue	
Christmas & New Year	196.06
→ Events	
Kids Day	775.00
Ladies Night	3,965.00
Mens Night	4,077.82
Total Events	8,817.82
Picnic Income	90.00
Total Program Revenue	9,103.88
Total Income	\$156,738.95





1,227.54

12.004.29

19,777.63

64,878.30

5,311.12

101,971.34

\$138,258.24

\$18,480.71





Please Note:

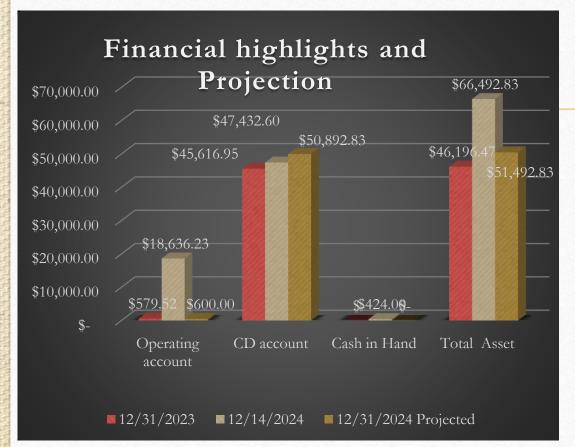
- This report is generated as of Dec 14, 2024.
- Final Report will be published and distributed after closing the books
- The Net Income shown in P&L report will reduce by the remaining Christmas, Admin and other expenses (Projected to be \$15,000).
- Projected Profit and Loss is \$3481
- Advertisement Revenue and P&L will grow by \$500 due to committed sponsorship revenue











			12/31/2024
Account	12/31/2023	12/14/2024	Projected
Operating account	\$579.52 *	\$18,636.23	\$600.00
CD account	\$45,616.95	\$47,432.60 **	\$50,892.83
Cash in Hand	\$ -	\$424.00	\$ -
Total Asset	\$46,196.47	\$66,492.83	\$51,492.83





^{*} This reflects a previously cleared expense of \$88.02 on 12/28/2023

^{**} includes interest income of \$1816





Budgeted expenses for the rest of the year

Item	Projected	Paid
Venue		\$5,987
Food purchase	\$5,400	
Cake	\$2,000	
Food Serving items	\$500	
Photo & video	\$3,750	
LED Wall		\$3,535
Sound		\$2,200
Drinking Water	\$500	
Cleannig fee, Security, Tips etc	\$1,000	
Photo Booth	\$500	
Miscellaneous Expenses	\$850	\$282
Other non Christmas expense	\$500	
Total	\$15,000	\$12,004
Grand Total	\$27,004	









2024 Committee's contribution to GAMA's physical Assets


Steel Buckets (20)		
Steel Rice basins (12)		
Serving Bucket – plastic (10)		
Steel spoons (60)		
Steel Ladle(16)		\$731.31
	Total	\$731.31













THANK YOU EVERYONE!!



